

PROLOGIS PARK MIDPOINT

MINWORTH • BIRMINGHAM • M42/M6

VITAL STATISTICS:

CONNECTIVITY • WORKING POPULATION • LOCATION

THE WEST MIDLANDS' PREMIER INDUSTRIAL & DISTRIBUTION LOCATION

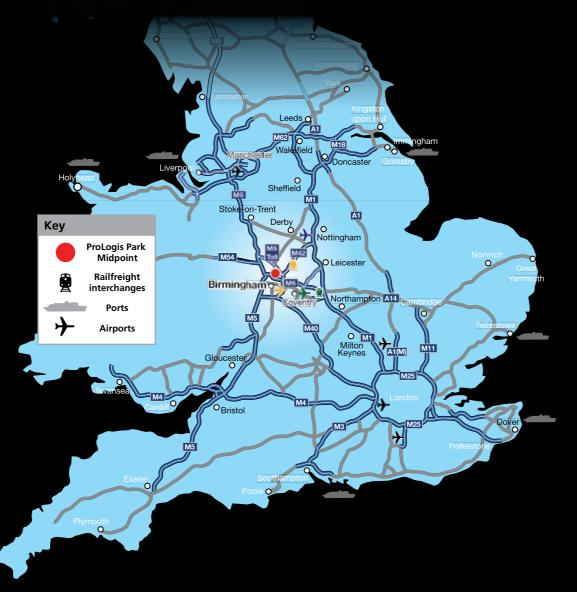


unrivalled strategic location

Situated to the north east of Birmingham and within a few minutes of the M6, M6 Toll and M42, few developments can rival Midpoint for connectivity. It is strategically located within 5 miles of 11 motorway junctions.

This unrivalled position at the heart of the UK's motorway network means Midpoint is the ideal location for any distribution-dependent business.

Dui	Time Codes	Miles	Time
Drive Time Guide:		Miles	Time
Birmingham		8	13mins
Coventry		19	24mins
Derby		35	34mins
Leicester		39	41mins
Nottingham		43	46mins
Northampton		50	48mins
Manc	hester	89	1hr 26mins
Liver	pool	100	1hr 33mins
Bristol		100	1hr 32mins
Leeds		109	1hr 37mins
Londo	on	115	1hr 48mins
Port /	Access Guide:		
Liver	oool	101	1hr 35mins
Port o	of Immingham	125	1hr 50mins
Hull		130	1hr 56mins
South	nampton	140	2hrs 8mins
Felixs	towe	162	2hrs 23mins
Holyh	nead Ferry Terminal	166	2hrs 33mins
Airpo	rt Access Guide:		
Birmi	ngham Airport	11	16mins
Cover	ntry Airport	23	28mins
	Midlands Airport	31	30mins
Rail F	reight Guide:		
Hams	Hall	4	7mins
(i) DIRFT		35	33mins
Source: autoroute			



building for today's and tomorrow's needs

Today. Birmingham and the West Midlands' region boast a dedicated workforce of nearly 600,000 and more than 2.6 million people respectively. They have consistently demonstrated their versatility, flexibility, and competitive instinct over many years.

Tomorrow. ProLogis aims to meet or exceed Best Practice standards in every aspect of its conduct. Our pioneering build programme allows us to make exceptional carbon savings and test a range of renewable energy measures at sites throughout the UK.

SALARIES P.A:



DRIVE TIMES:

- 20 minutes: 1,060,123 people of working age
- 2,830,675 people of working age

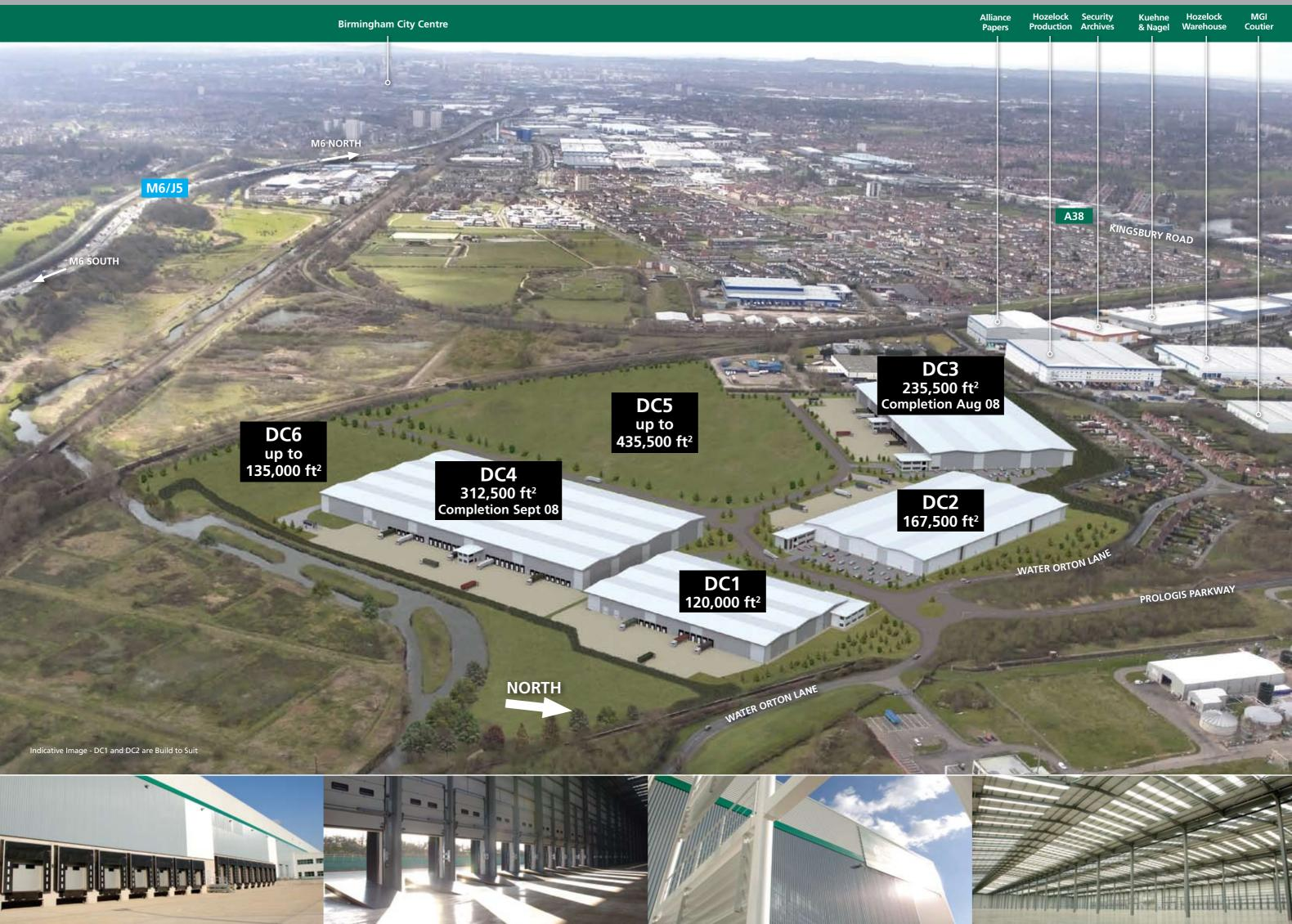




THE WEST MIDLANDS' PREMIER INDUSTRIAL AND DISTRIBUTION PARK

Units from 120,000 ft²

ProLogis Park Midpoint comprises 65 acres of prime industrial and distribution land. A new highway from Kingsbury Road provides good access and a prominent entrance to the site. This scheme is the second phase of a highly successful development, which has already attracted companies such as Cadbury and Hozelock.



PLANNING

Planning for B1, B2 and B8 uses.

TERMS

The premises are available on a new FRI lease for a term of years to be agreed.

VAT

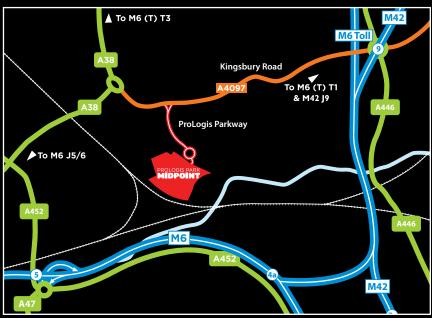
All rates quoted are exclusive of VAT.

RENT

Upon application.

the logistical advantage







Myles Wilcox-Smith mwilcox-smith@geraldeve.com Richard Ludlow rludlow@geraldeve.com



Stuart Mair stuart.mair@eu.jll.com Cameron Mitchell cameron.mitchell@eu.jll.com



Neil Starkie nstarkie@savills.com



From M42

Exit M42, Junction 9.

Exit roundabout, A4097, Kingsbury Road.

Follow sign Sutton Coldfield & Minworth.

Left turn ProLogis Parkway.

Exit roundabout at 2nd exit, enter site.

From M6 Junction 6

Exit Junction 6 (Spaghetti Junction)

Follow signs A38.

At roundabout exit A38, Tyburn Rd.

Right turn, A38, Kingsbury Rd.

Continue over next island, A38, Kingsbury Rd.

*Leave roundabout 4th exit A4097, Kingsbury Rd. Right turn ProLogis Parkway.

Exit roundabout at 2nd exit, enter site.

From M6 Junction 5 (north bound only)

Exit junction 5.

At roundabout take the A452 North

At roundabout turn right onto A38 Kingsbury Rd and follow directions as above.*

PROLOGIS PARK MIDPOINT

Misrepresentation Act: Particulars contained in this brochure have been produced in good faith, are set out as a general guide and do not constitute the whole or part of any contract. All liability in negligence or otherwise, arising from use of these particulars are hereby excluded.



